<u>Manuals+</u> — User Manuals Simplified.



hp E27m G4 Conferencing Monitor User Guide

Home » HP » hp E27m G4 Conferencing Monitor User Guide 🖾

hp E27m G4 Conferencing Monitor User Guide



Quick Setup

Maximum Resolution: 1920 × 1080 @ 75 Hz 2560 × 1440 @ 75 Hz

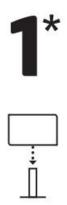




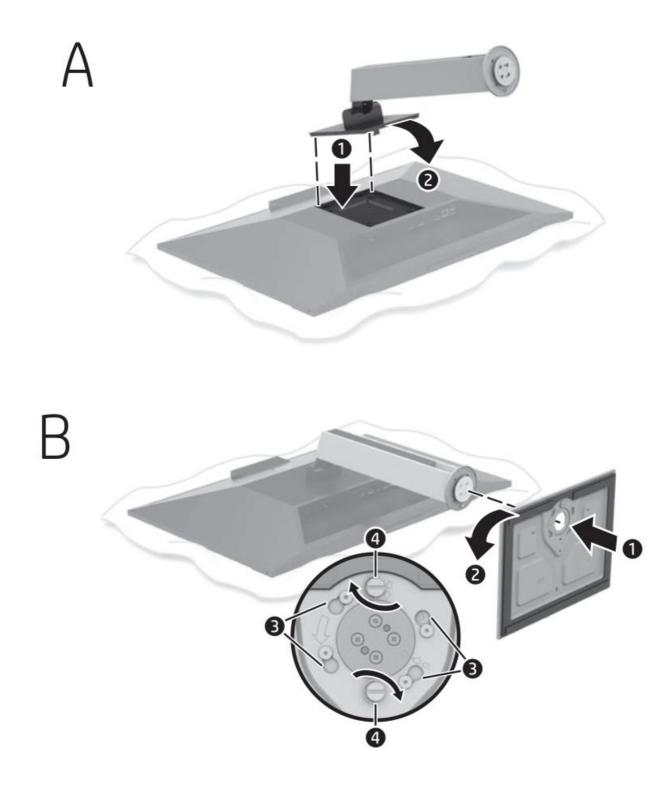








* If your product does not include a stand, begin setup at step 2.



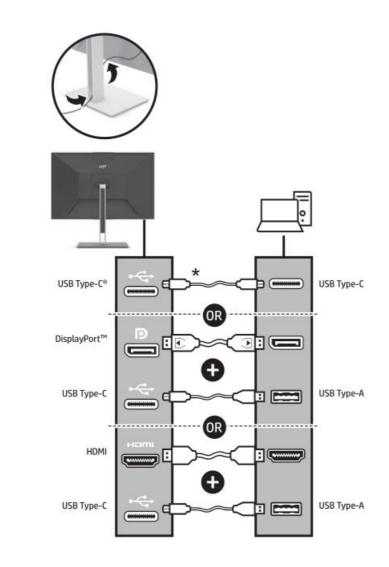
RMN: HSD-0109-A, HSD-0110-A

© Copyright 2021 HP Development Company, L.P.

USB Type-C[®] is a registered trademark of USB Implementers Forum. DisplayPort[™] and the DisplayPort[™] logo are trademarks owned by the Video Electronics Standards Association (VESA[®]) in the United States and other countries.

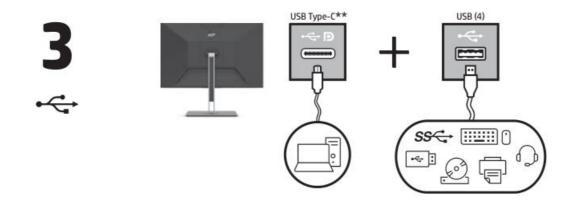
The information contained herein is subject to change without notice. The only warranties for HP products and services are set forth in the express warranty statements accompanying such products and services. Nothing herein should be construed as constituting an additional warranty. HP shall not be liable for technical or editorial errors or omissions contained herein.

Third Edition: November 2021 First Edition: August 2021 M84601-B23

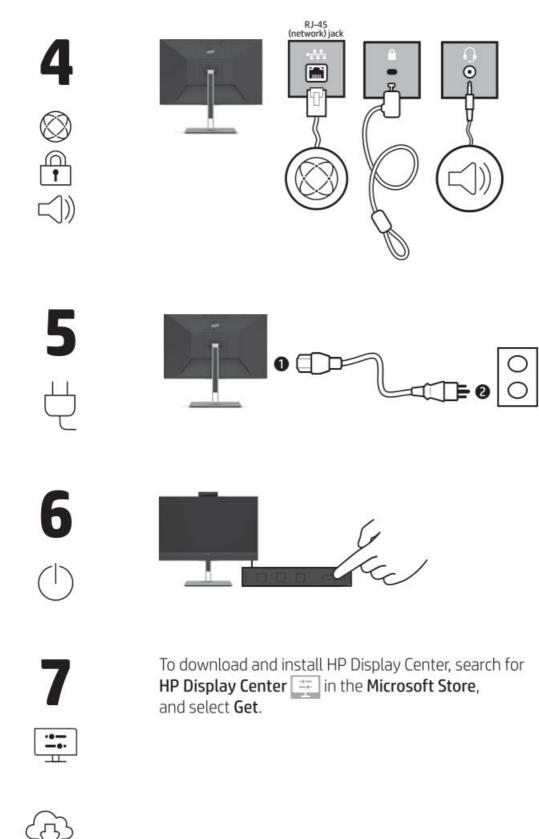


NOTE: Both camera and microphone function only if the monitor is connected to the computer as shown in the illustration.

* A USB Type-C cable is included.



**The USB hub is enabled only if the monitor is connected to the computer via the USB Type-C to Type-C cable (included) or a USB Type-C to USB Type-A cable (sold separately).



www.hp.com/support

Go to <u>www.hp.com/support</u> to locate your user guide, drivers, and software.

WARNING: To reduce the risk of electric shock, plug the power cord into an AC outlet that is easily accessible at all times. If the power cord has a 3-pin attachment plug, plug the cord into a grounded (earthed) 3-pin outlet.

WARNING: To prevent physical injury, do not use this equipment in locations where children are likely to be present.



In some countries or regions, HP may provide the HP Limited Warranty in the box. For countries or regions where the warranty is not provided in the box, you can find it on the web. To access an online copy or order a printed copy of your warranty, go to <u>http://www.hp.com/go/orderdocuments</u>. For products purchased in Asia Pacific, you can write to HP at POD, PO Box 161, Kitchener Road Post Office, Singapore 912006. Include your product name and your name, phone number, and postal address.



For regulatory, certification, and environmental information, including Restriction of Hazardous Substances (RoHS), scan the QR code, or go to <u>www.hp.com/go/regulatory</u>

Contents 1 Documents / Resources 1.1 References 2 Related Posts

Documents / Resources



hp E27m G4 Conferencing Monitor [pdf] User Guide E27m G4 Conferencing Monitor, E27m G4, Conferencing Monitor, Monitor

References

Ø Print On Demand process for HP product documents | HP® Support

- Monopolymore Information | HP® Customer Support

<u>Manuals+</u>,